

Cree® PLCC2 1 in 1 SMD LED CLM3C-RKW/AKW Data Sheet

SMD LEDs is packaged in the industry standard package. These LEDs have high reliability performance and are designed to work under a wide range of environmental conditions. This high reliability feature makes them ideally suited to be used under architectural lighting application conditions.

Its wide viewing angle makes these LEDs ideally suited for channel letter, or architectural lighting applications. The flat top emitting surface makes it easy for these LEDs to mate with light pipes.



FEATURES

- Size (mm): 2.7 x 2.0
- Color and Typical Dominant Wavelength (nm): Red (624) Amber (591)
- Luminous Intensity (mcd) CLM3C-RKW (560 - 1400) CLM3C-AKW (355 - 900)
- Viewing Angle: 120 degree
- Lead-Free
- RoHS Compliant

- APPLICATIONS
- Light Strip
- Architectural Lighting
- Channel Letter

Subject to change without notice. www.cree.com/ledlamps



Absolute Maximum Ratings ($T_A = 25^{\circ}C$)

Items	Symbol	Absolute Maximum Rating	Unit
		RKW/AKW	
Forward Current	I _F	50	mA
Peak Forward Current Note	I _{FP}	200	mA
Reverse Voltage	V _R	5	V
Power Dissipation	P _D	130	mW
Operation Temperature	T _{opr}	-40 ~ +100	°C
Storage Temperature	T _{stg}	-40 ~ +100	°C
Junction Temperature	T,	110	°C
Junction/Ambient	R _{THJA}	450	°C/W
Junction/Solder Point	R _{thus}	300	°C/W
Electrostatic Discharge Classification (MIL-STD-883E)	ESD	Clas	ss 2

Note: Pulse width ≤ 0.1 msec, duty cycle $\leq 1/10$.

Typical Electrical & Optical Characteristics $(T_A = 25^{\circ}C)$

Characteristics	Color	Symbol	Condition	Unit	Minimum	Typical	Maximum
Forward Voltage	RKW/AKW	V _F	I _F = 20 mA	V		2.1	2.6
Reverse Current	RKW/AKW	I _R	$V_{R} = 5 V$	μΑ			10
Densis ent Wendensth	RKW	λ _D	I _F = 20 mA	nm	618	624	630
Dominant Wavelength	AKW	λ_{D}	$I_F = 20 \text{ mA}$	nm	584	591	596
	RKW	Iv	$I_{F} = 20 \text{ mA}$	mcd	560	740	
Luminous Intensity	AKW	I_v	$I_{F} = 20 \text{ mA}$	mcd	355	700	
50% Power Angle	RKW/AKW	201/2	$I_{F} = 20 \text{ mA}$	deg		120	

Cree, Inc. 4600 Silicon Drive Durham, NC 27703 USA Tel: +1.919.313.53700 Fax: +1.919.313.5778 www.cree.com/ledlamps

Copyright © 2010 Cree, Inc. All rights reserved. The information in this document is subject to change without notice. Cree and the Cree logo are registered trademarks of Cree, Inc.



Intensity Bin Limit (I_F = 20 mA)

Red(CLM3C-RKW)							
Bin Code Min.(mcd) Max.(mcd)							
Ub	560	710					
Va	710	900					
Vb	900	1120					
Wa	1120	1400					

Amber (CLM3C-AKW)	
-------------------	--

Bin Code	Min.(mcd)	Max.(mcd)
Tb	355	450
Ua	450	560
Ub	560	710
Va	710	900

Tolerance of measurement of luminous intensity is $\pm 10\%$.

Color Bin Limit ($I_F = 20 \text{ mA}$)

Red (CLM3C-RKW)					
Bin Code	Bin Code Min.(nm) Max.(nm				
RA	618	630			

Amber (CLM3C-AKW)							
Bin Code Min.(nm) Max.(nm)							
A2	584	587					
A3	587	590					
A4	590	593					
A5	593	596					

Tolerance of measurement of dominant wavelength is ±1 nm

Cree, Inc. 4600 Silicon Drive Durham, NC 27703 USA Tel: +1.919.313.53700 Fax: +1.919.313.5778 www.cree.com/ledlamps

Copyright © 2010 Cree, Inc. All rights reserved. The information in this document is subject to change without notice. Cree and the Cree logo are registered trademarks of Cree, Inc.



Order Code Table*

			Luminous Int	Dominant Wavelength				
Color	Color Kit Number Viewing	Viewing Angle	ng Angle Min.	Max.	Color Bin	Min. (nm)	Color Bin	Max. (nm)
Red	CLM3C-RKW-CUbWaAA3	120	560	1400	RA	618	RA	630
Red	CLM3C-RKW-CUbVaAA3	120	560	900	RA	618	RA	630
Red	CLM3C-RKW-CVaVbAA3	120	710	1120	RA	618	RA	630

Color Kit Number		(it Number Viewing Angle	Luminous Int	Dominant Wavelength				
	Kit Number		Min.	Max.	Color Bin	Min. (nm)	Color Bin	Max. (nm)
Amber	CLM3C-AKW-CTbVa253	120	355	900	A2	584	A5	596
Amber	CLM3C-AKW-CUbVa353	120	560	900	A3	587	A5	596

Notes:

 The above kit numbers represent order codes which include multiple intensity-bin and color-bin codes. Only one intensity-bin code and one color-bin code will be shipped on each reel. Single intensity-bin code and single color-bin codes will not be orderable.

- Please refer to the "Cree LED Lamp Reliability Test Standards" document for reliability test conditions.
- Please refer to the "Cree LED Lamp Soldering & Handling" document for information about how to use this LED product safely.



Graphs

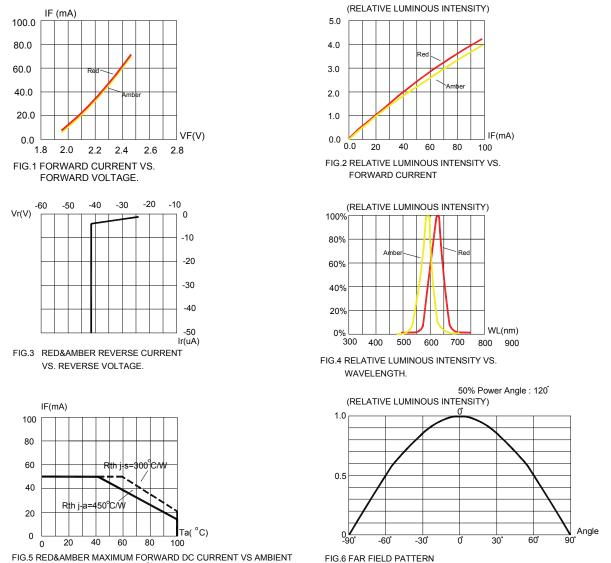


FIG.5 RED&AMBER MAXIMUM FORWARD DC CURRENT VS AMBIENT TEMPERATURE (Tjmax=110°C)

The above data are collected from statistical figures which do not necessarily correspond to the actual parameters of each single LED. Hence, these data will be changed without further notice.

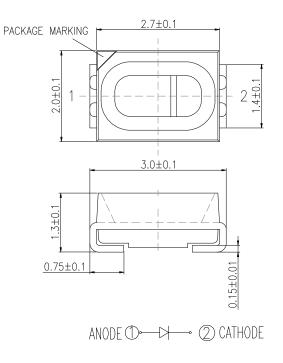
Cree, Inc. 4600 Silicon Drive Durham, NC 27703 USA Tel: +1.919.313.5778 Fax: +1.919.313.5778 www.cree.com/ledlamps

Copyright © 2010 Cree, Inc. All rights reserved. The information in this document is subject to change without notice. Cree and the Cree logo are registered trademarks of Cree, Inc.



Mechanical Dimensions

All dimensions are in mm.



Notes

RoHS Compliance

The levels of environmentally sensitive, persistent biologically toxic (PBT), persistent organic pollutants (POP), or otherwise restricted materials in this product are below the maximum concentration values (also referred to as the threshold limits) permitted for such substances, or are used in an exempted application, in accordance with EU Directive 2002/95/EC on the restriction of the use of certain hazardous substances in electrical and electronic equipment (RoHS), as amended through April 21, 2006.

Vision Advisory Claim

Users should be cautioned not to stare at the light of this LED product. The bright light can damage the eye.

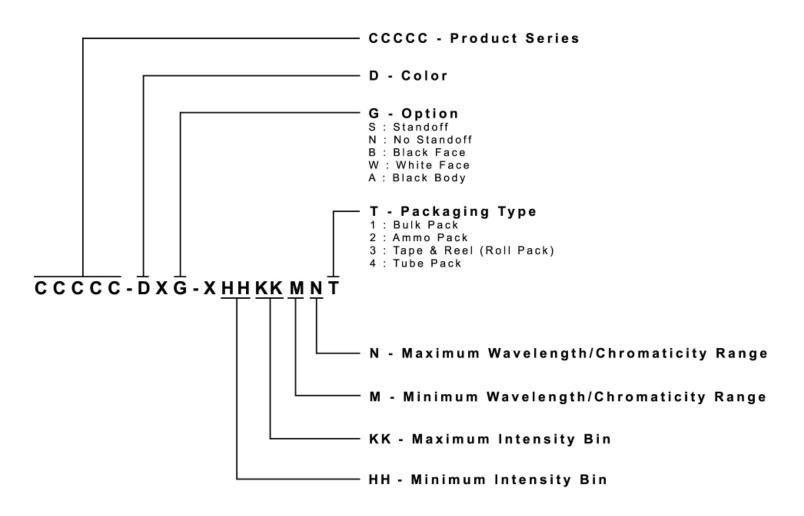
Cree, Inc. 4600 Silicon Drive Durham, NC 27703 USA Tel: +1.919.313.5778 www.cree.com/ledlamps



Kit Number System

Cree LED lamps are tested and sorted into performance bins. A bin is specified by ranges of color, forward voltage, and brightness. Sorted LEDs are packaged for shipping in various convenient options. Please refer to the "Cree LED Lamp Packaging Standard" document for more information about shipping and packaging options.

Cree LEDs are sold by order codes in combinations of bins called kits. Order codes are configured in the following manner:



Copyright © 2010 Cree, Inc. All rights reserved. The information in this document is subject to change without notice. Cree and the Cree logo are registered trademarks of Cree, Inc.

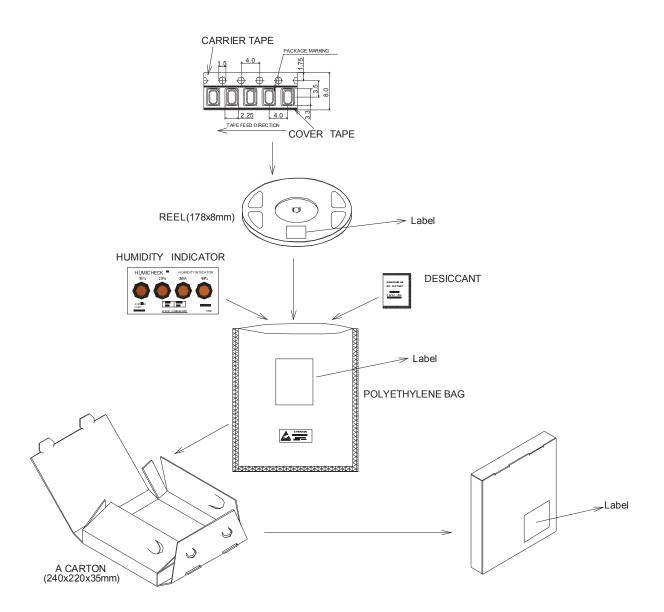
CLD-CT1156.002

7



Packaging

- The boxes are not water resistant and they must be kept away from water and moisture.
- The LEDs are packed in cardboard boxes after packaging in normal or anti-electrostatic bags.
- Cardboard boxes will be used to protect the LEDs from mechanical shocks during transportation.
- The reel pack is applied in SMD LED.
- Max 2500 pcs per reel.



Copyright © 2010 Cree, Inc. All rights reserved. The information in this document is subject to change without notice. Cree and the Cree logo are registered trademarks of Cree, Inc.

CLD-CT1156.002

8